

VILLAGE OF GLENVIEW 2023 BUDGET

> Board of Trustees Budget Workshop III October 27, 2022



Glenview Public Library Budget and 2022 Tax Levy	
Non-Profit Core Service Funding	
Corporate Fund Update	
2022 Tax Levy	
Permanent Fund and TIF Funds	
Capital Improvement Program (CIP) Update	

AGENDA

GLENVIEW PUBLIC LIBRARY BUDGET AND 2022 TAX LEVY

NON-PROFIT FUNDING



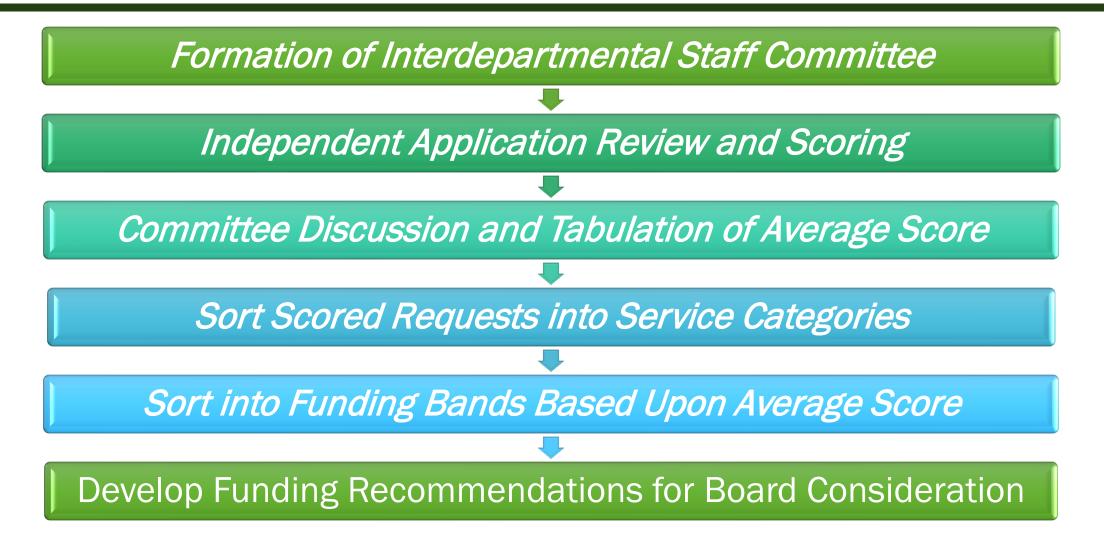
NON-PROFIT FUNDING 2023 PRELIMINARY BUDGET

Service Category	2022 Funding	2023 Preliminary Budget
Senior Assistance	\$167,235	\$178,607
Youth Mental Health Services and Programming	\$155,000	\$165,540
Family Mental Health Services and Programming	\$80,000	\$85,440
One-Time Project Cost	\$23,500	\$0
Total	\$425,735	\$429,587

- Funding Application/Scoring Rubric Published Online
- > Evaluates Agency's Ability to Achieve Village's Service Delivery Goals



NON-PROFIT FUNDING REQUEST REVIEW PROCESS





NON-PROFIT FUNDING FUNDING BANDS

Funding Band Determined by Committee Review	Score Range
Tier 1 Qualified Service Provider - providers that receive this rating have demonstrated a very strong ability to support the Village's service delivery goals. Based on availability of funds, the Village will strive to fully fund Tier 1 service providers.	140-120
Tier 2 Qualified Service Providers - providers that receive this rating have demonstrated a strong ability to support the Village's service delivery goals. After highly qualified providers are funded, the Village will strive to fully fund Tier 2 service providers.	119-105
Tier 3 Qualified Service Provider - providers that receive this rating have demonstrated the ability to support the Village's service delivery goals. If funds are available after funding highly qualified and qualified providers, the Village will strive to fully Tier 3 qualified service providers.	104-90
Provider Not Eligible for Funding – The Village will not fund service providers that do not meet the minimum score to be eligible for funding.	Less than 90



NON-PROFIT FUNDING SENIOR ASSISTANCE SERVICES

	\$178,607				
Agency	Average Request for Funding Score	Funding Band	2022 Funding	2023 Request	2023 Recommended Funding
North Shore Senior Center	120.8	Tier 1	\$167,235	\$167,235	\$167,235
	\$167,235				



NON-PROFIT FUNDING YOUTH MENTAL HEALTH SERVICES/PROGRAMMING

	Available Budget						
Agency	Average Request for Funding Score	Funding Band	2022 Funding	2023 Request	2023 Recommended Funding		
Youth Services of Glenview Northbrook	124.8	Tier 1	\$155,000 plus landscaping services (est. \$4,000)	\$168,000 plus landscaping and snowplow services (est. \$8,000)	\$165,540 plus landscaping and snowplow services (est. \$8,000)		
САТСН	82.8	Not Qualified	N/A	\$3,800	\$0		
	Total Recommended Funding: \$165,540						



NON-PROFIT FUNDING FAMILY MENTAL HEALTH SERVICES/PROGRAMMING

	\$85,440						
Agency	Average Request for Funding Score	Funding Band	2022 Funding	2023 Request	2023 Recommended Funding		
The Josselyn Center	116.2	Tier 2	\$55,000	\$61,000	\$58,990.84		
Family Service Center	112.8	Tier 2	\$25,000	\$27,350	\$26,449.16		
National Alliance on Mental Illness Cook County North Suburban (NAMI CCNS)	78.2	Not Qualified	N/A	\$8,500	\$0		
	Total Recommended Funding: \$85,440						



NON-PROFIT FUNDING SERVICE CATEGORIES NOT PREVIOUSLY FUNDED

Agency	Average Request for Funding Score	Funding Band	2022 Funding	2023 Request	2023 Recommended Funding	
Meals on Wheels	60.8	Not Qualified	N/A	\$15,000	\$0	
Housing Opportunity Development Commission (HODC)	49.8	Not Qualified	N/A	\$15,000	\$0	
Family Service Center Ancillary Services	112.8	Tier 2	N/A	\$9,000	\$0	
	Total Recommended Funding: \$0					



NON-PROFIT FUNDING SERVICE CATEGORIES NOT PREVIOUSLY FUNDED

Family Service Center Programming	Request
Spanish Language Program	\$7,500
Crisis Response (Funded as one-time project in 2022)	\$1,500
Total Requested Funding	\$9,000



NON-PROFIT FUNDING COMMITTEE FUNDING RECOMMENDATIONS

Agency	Funding Score	Funding Band	Service Category	2022 Funding	2023 Budget by Category	2023 Request	2023 Recommended Funding
Youth Services of Glenview Northbrook	124.8	Tier 1	Youth Mental Health Services/Programming	\$155,000 plus landscaping services (est. \$4,000)	\$165,540	\$168,000 plus landscape and snow removal services (est. \$8,000)	\$165,540 plus landscape and snow removal services (est. \$8,000)
North Shore Senior Center	120.8	Tier 1	Senior Assistance	\$167,235	\$178,607	\$167,235	\$167,235
The Josselyn Center	116.2	Tier 2	Family Mental Health Services/Programming	\$55,000		\$61,000	\$58,990.84
Family Service Center	112.8	Tier 2	Family Mental Health Services/Programming	\$25,000 + one-time project costs of \$23,500	\$85,440	\$27,350	\$26,449.16
			Total:	\$425,735	\$429,587	\$423,585	\$418,215



NON-PROFIT FUNDING HISTORIC FUNDING BY AGENCY

1						_	
Agency	2018	2019	2020	2021	2022	2023 Request	2023 Recommendation
Youth Services	\$130,000	\$135,000	\$135,000*	\$155,000*	\$155,000*	\$168,000*	\$165,540*
North Shore Senior Center	\$140,000	\$145,000	\$157,510	\$157,510	\$167,235	\$167,235	\$167,235
The Josselyn Center	\$18,000	\$20,000	\$42,585	\$50,000	\$55,000	\$61,000	\$58,990.84
Family Service Center	\$12,000	\$14,000	\$25,000	\$25,000	\$48,500^	\$27,350	\$26,449.16
Total	\$300,000	\$314,000	\$360,095	\$387,510	\$402,235	\$423,585	\$418,215

*Youth Services 2020 award and 2021 recommendation includes continuation of landscape & snow/ice removal services (est. \$7,155). The 2022 request and recommendation only includes the continuation of landscaping services.

^The total for the Family Service Center includes \$23,500 for one-time project costs



NON-PROFIT FUNDING 2023 BUDGET

Discussion Item 1 – Staff is requesting Board discussion of the committee recommendations and requesting final direction regarding nonprofit funding.

Service Agency	2023 Recommendation
North Shore Senior Center	\$167,235
Youth Services of Glenview and Northbrook	\$165,540
Josselyn Center	\$58,990.84
Family Service Center	\$26,449.16
Total	\$418,215

CORPORATE FUND UPDATE



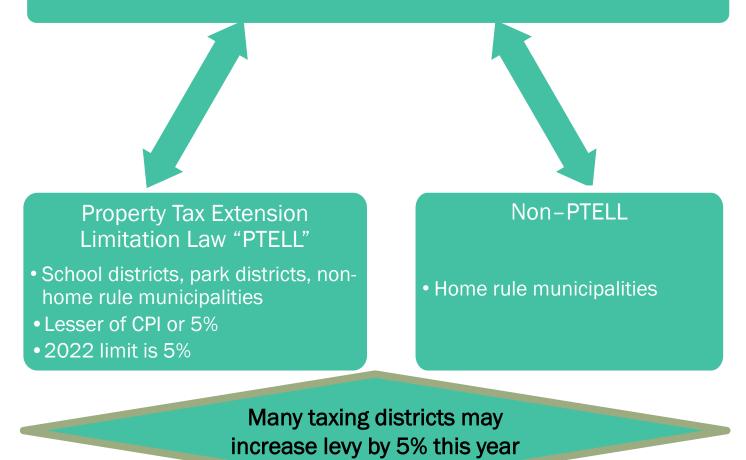
2023 CORPORATE FUND UPDATE

Corporate Fund	2023
	Budget
Revenues	88,291,764
Expenditures	87,910,854
Total Fund Performance	380,910

2022 TAX LEVY

Property Tax Levy

Government agencies in the State of Illinois establish a tax levy



Village of Glenview is home rule

- Levy increases due to new property growth (annexations, expiring TIFs, new/improved properties)
- New property tax dollars are paid by properties in those categories

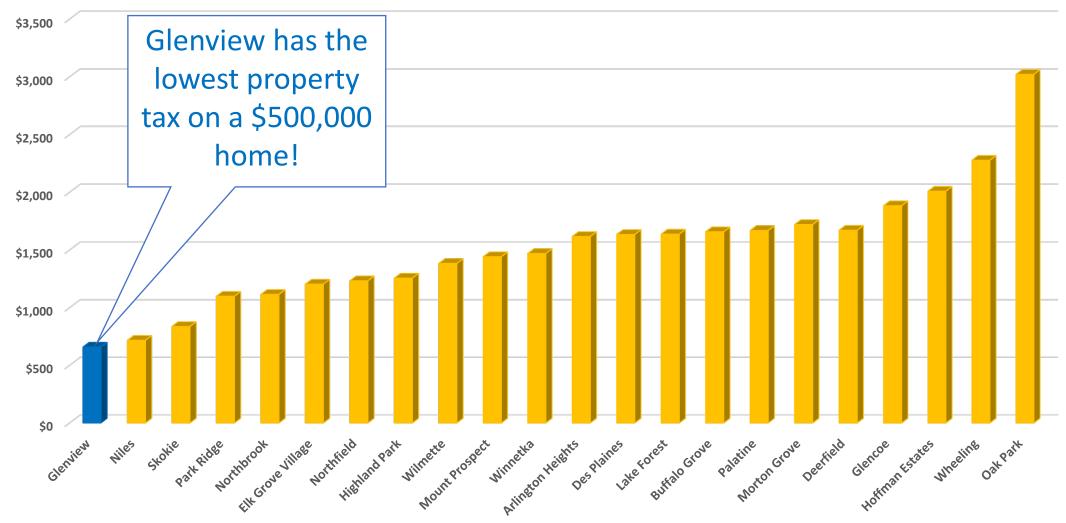
2020 Property Tax Levy Breakdown



*MWRD IS THE METROPOLITAN WATER RECLAMATION DISTRICT OF GREATER CHICAGO

Property Tax Comparison - Village Levy

\$500,000 Home



2022 PROPERTY TAX LEVY

2022 Proposed Tax Levy Components (Step 1)

	2021	2022	Increase/(Decrease)	
	Net Levy	Net Levy	2022	Percentage
Levy Component	Ordinance	Ordinance	Increase/(Decrease)	Increase/(Decrease)
Village of Glenview:				
Corporate Operations	\$2,288,364	\$3,309,763	\$1,021,399	44.63%
Pension - IMRF	1,324,000	1,081,487	(242,513)	-18.32%
Pension - Police Pension	3,852,850	3,814,106	(38,744)	-1.01%
Pension - Fire Pension	5,814,665	5,129,069	(685,596)	-11.79%
Village Debt Service	1,789,300	1,810,100	20,800	1.16%
Total Village Tax Levy	\$15,069,179	\$15,144,525	\$75,346	0.50%

2022 PROPERTY TAX LEVY

	2022	2022	
	Net Levy	Net Levy	
Levy Component	Ordinance	Ordinance	
Village of Glenview:			
Corporate Operations	\$3,309,763	\$3,636,676	
Pension - IMRF	1,081,487	1,081,487	
Pension - Police Pension	3,814,106	3,814,106	
Pension - Fire Pension	5,129,069	5,129,069	
Village Debt Service	1,810,100	1,810,100	
Total Village Tax Levy	\$15,144,525	\$15,471,438 -	

NO INCREASE TO CURRENT PROPERTY TAXPAYERS

Why is the Village Property Tax Levy Increasing?

\$75,346 = New Property Growth (to be paid for by the new/improved property)

 \$326,913 = Annexation of former Allstate property (to be paid by the new property owner)

PERMANENT FUND



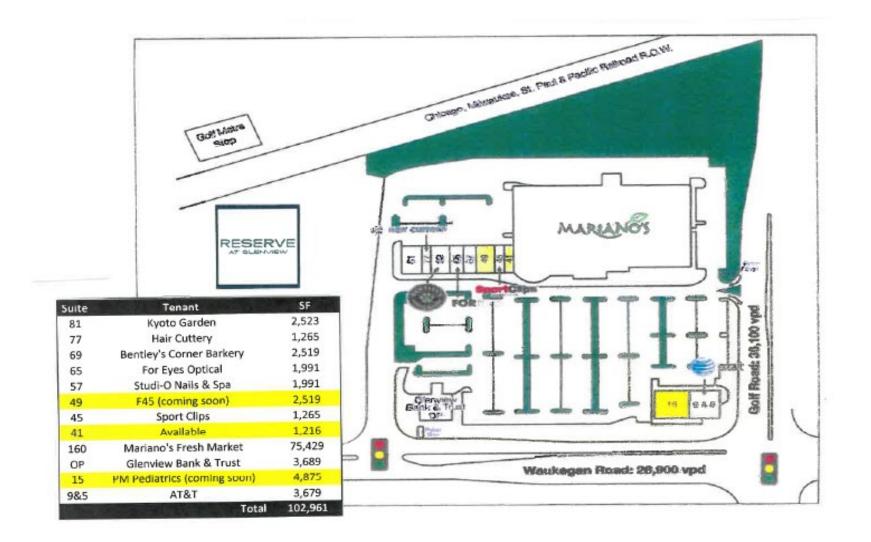
PERMANENT FUND

			SOURCES			USES			
YEAR	BEGINNING BALANCE	Heinen's Rent / Former Bess Site Sale Proceeds	Advance to SSA Fund for SSA 97	Advance to SSA Fund for SSA 97 Interest	Interest Earnings	I-294 Feasibility Study and Preliminary Design	Acquisition of 966 Waukegan Road (Scot Cleaners) / Downtown Parking / Sale of Former Bess Site Broker Fee		ENDING BALANCE
2022	\$ 26,923,530	156,000	17,257	7,334	158,710	116,680	283,350	\$	26,862,801
2023	\$ 26,862,801	1,665,518	17,257	6,903	229,144	410,000	861,421	\$	27,510,202
2024-2038			258,855	51,619					
		1,821,518	293,369	65,856	387,854	526,680	1,144,771		

TIF FUNDS



WAUKEGAN/GOLF TIF





SPECIAL TAX ALLOCATION FUND



Patriot Boulevard/Costco Roundabout



Landmark Theatre opening 11.15.22





Streetlight on The Glen



CAPITAL IMPROVEMENT PROGRAM (CIP) UPDATE

Budget Workshop 3

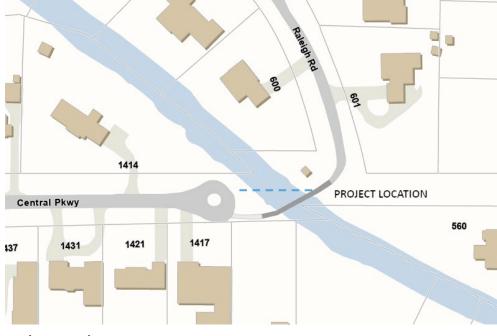


2022 Project Video

Water Main River Crossing Improvements-

Drilling and pulling water main pipe under the river (WFNBCR) near Central

Parkway



Play Video

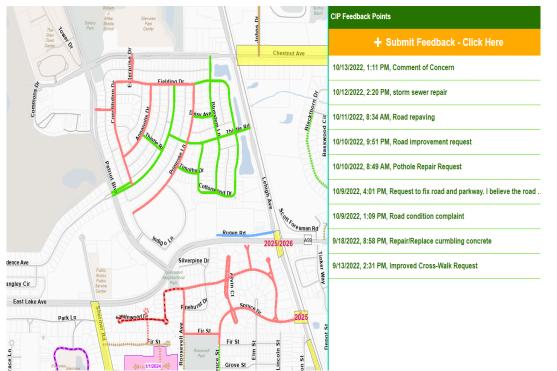
CIP Public Input

Outreach:

- October Village newsletter sent to every Glenview mailing address
- Several eGlenview blasts in September and October
- Headline on the Village website
- Submit comments via Email to <u>Capitalprojects@glenview.il.us</u>
- Mark-up of concerns on interactive map on website (see right)
- In-person CIP Open House on October 13, 2022

Comments:

- Over 25 comments received (see packet)
- Most comments will be addressed within multi-year CIP:
 - Projects already programmed for completion in next 1-5 years
 - Work orders submitted to address immediate concerns
 - Coordination with outside jurisdictions
- Typical concerns are:
 - Conditions of the roadway (replacement or patching) or sidewalks
 - Drainage
 - Water main
 - Pedestrian crossings



CORE PROJECTS

Proposed FY2023 CIP Budget -\$35.2 million

2023 ROAD RESURFACING					
Street Name	From	То			
Gladish Lane	Glenview Road	North End			
Thistle Road	Independence Avenue	Lehigh Avenue			
Thistle Road	Annapolis Drive	Independence Avenue			
Bluestem Lane	Chestnut Avenue	Cottonwood Drive			
Cottonwood Drive/Fielding Drive	Thistle Road	Primrose Lane			
Timothy Drive	Primrose Lane	Cottonwood Drive			
Daisy Avenue	Bluestem Lane	Primrose Lane			
Independence Avenue	Fielding Drive	Patriot Boulevard			
Indian Ridge	Mohawk Lane	Osage Drive			
Indian Ridge CDS	Indian Ridge	end of CDS			
Prairie Lawn Road	Independence Avenue	East Lake Ave (Corp Limit)			
Peachgate Road/Lane & CDS's	Prairie Lawn Road	Peachgate Lane			
Huber Lane	East Lake Avenue	North CDS			
Monroe Avenue	North End	Chestnut Avenue			
Jefferson Avenue	Monroe Avenue	West End			
Rogers Avenue	Monroe Avenue	West End			
Huber Lane	Harrison Street	Central Road			
Alley Reconstruction	Waukegan Road	Maplewood Lane			
MARS Asphalt					
MARS Concrete Supplemental to PW					
	Total Length	4.6 Miles			

- \$21.4M: 3.1 miles of road reconstruction and
 3.8 miles of water main replacement
 - Linneman Street reconstruction and water main replacement Larkdale to Elm Street
 - Prairie Lawn Road reconstruction and water main replacement
 - Dearlove Road water main replacement

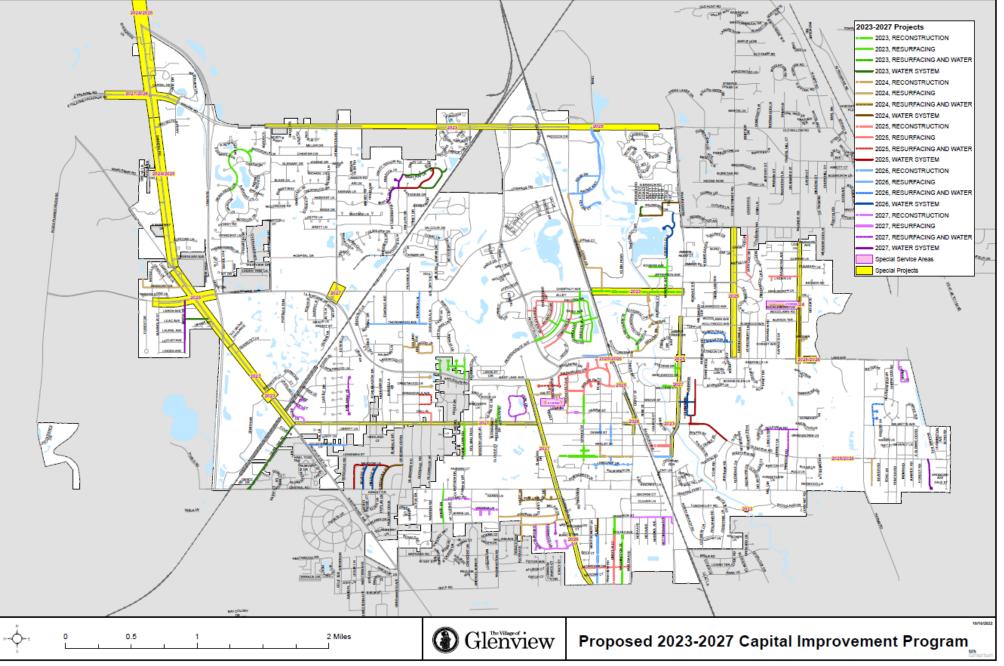
▶ \$2.2M: 4.6 miles of road resurfacing

2023 ROAD RECONSTRUCTION					
Street Name	From	То			
Blackthorn Drive	Sequoia Trail	Silverwillow Drive			
Redbud Lane	Basswood Circle	Blackthorn Drive			
Maclean Court	West End	Waukegan Road			
Linneman Street	Larkdale Drive	Elm Street			
Spruce Street & Alleys	Linneman Street	Henley Street			
Spruce Street	Glenview Road	Fir Street			
Washington Street	ngton Street Golf Road Colfax Avenu				
Lincoln Street	Colfax Avenue	Harrison Street			
Prairie Lawn Road	Linneman Street	Glenview Road			
Mary Kay Lane (WATER)	Maple Leaf Drive	Greenwood Road			
Lilac Avenue (WATER)	Maple Street	Milwaukee Avenue			
Dearlove Road (WATER)	Central Road	Milwaukee Avenue			
Wildberry Drive (WATER)	South CDS	1820 Wildberry Drive			
	Total Length	3.8 Miles			

FY 2023 CIP Sources & Uses

	2022	2022	2023
Capital Improvement Program	Budget	Estimate	Budget
Sources			
Prior Year's Balance	5,775,504	4,722,321	3,230,112
Grants	5,234,629	2,471,783	10,770,413
Prior Year MFT Fund Balances	-		
Appropriated Prior Year Corporate Fund Balance	-	_	-
All Other Revenues	25,077,856	23,463,020	21,635,780
Total Available	36,087,989	30,657,123	35,636,304
Uses (Major Projects)			,,
Design/Project Management	2,104,652	1,698,313	2,634,031
Annual Road Resurfacing	4,538,398	4,641,441	2,242,806
Water System Projects	4,349,327	2,963,074	9,361,075
Road Reconstruction	12,780,791	12,351,248	12,112,000
Special Projects	,		,2_,000
East Lake/Waukegan Intersection	317,146	17,146	525,000
1700 Block Downtown Parking (near river)	1,000,000		800,000
Intelligent Traffic Management Program	50,000	_	500,000
I294 Ramp (Phase I)	420,000	_	360,000
Chestnut Avenue Reconstruction & Bike Path	1,290,940	85,607	1,255,000
Outdoor Dining, Parklets and Streetscape Improvements	500,000	27,000	473,000
Willow & Pfingsten Improvements & Willow Resurfacing IDOT	47,048		297,048
Pfingsten-West Lake-East Lake Improvements	-	-	225,000
Glenview/Harlem Streetscape Engineering	200,000	_	250,000
Waukegan Streetscape Engineering		_	400,000
Glenview Road Bridge over Middle Fork of NBCR - Engineering	150,000	40,000	160,000
Sign Construction - Phase I	200,000	17,000	183,842
Bike and Sidewalk Plan Updates and ADA Transition Plan	150,000	104,485	35,000
Milwaukee/Zenith Intersection Pedestrian Improvements			550,000
Longvalley Bank Stabilization	-	_	400,000
Willow/Shermer Intersection	160,000		160,000
Public Works Campus Project		_	519,500
Willow Road Bridge Replacement at Techny Basin	-	-	-
Other Special Projects	1,823,078	663,951	576,970
Stormwater Projects	_,,		
Quickwin Storm Improvements	50,000	30,000	50,000
Stormwater Master Plan Updates	275,000	75,000	515,000
Storm Sewer Lining	55,000	55,000	95,000
Tall Trees Improvements - Phase 1	2,930,000	2,930,000	-
Lehigh Detention	-		-
Other Stormwater Projects	2,696,609	1,727,746	956,032
Total Uses (Major Projects)	36,087,989	27,427,011	35,636,304
Prior Year Projects	1,723,036	1,723,036	-
Estimated Ending Balance		3,230,112	0
Lotimated Linding Dulunce		3,230,112	U

Proposed 2023 -2027 CIP Map





TAX LEVY AND BUDGET ADOPTION TIMELINE

November 15 Board Meeting

2022 Tax Levy Public Hearing

December 6 Board Meeting

2022 Tax Levy Adoption2023 Budget Hearing & Adoption